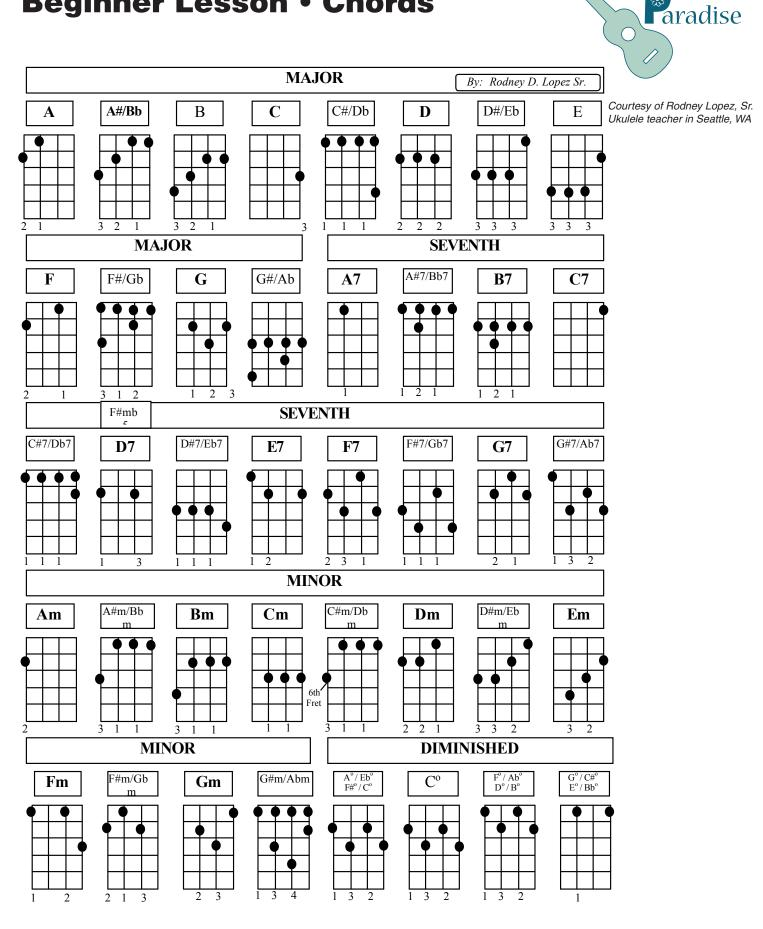
# **Beginner Lesson • Chords**



\* kuleles

of

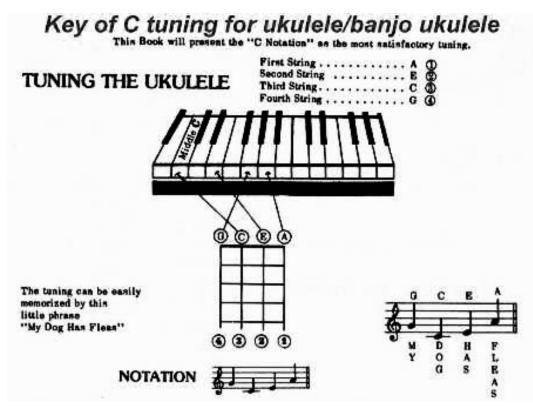
ર્સ્ટુર

# **Beginner Lesson • Tuning**



There are a number of tunings but for the soprano, the concert and the tenor ukes the most common tuning is known as the C tuning or GCEA. BUT note that the fourth string G is a high G and one tone below the first string which is the A. (or the string nearest your feet when in a playing position). This is re-entrant tuning, or "High G." Linear tuning is called "Low G."

If you have a piano or keyboard then the following may help:



Provided that you know that one string is correct, you can tune the other strings to that one. The relationship between strings is:

The **4**<sup>th</sup> **string 2**<sup>nd</sup> **fret** is the same as the **1**<sup>st</sup> string **open**. The **3**<sup>rd</sup> **string 4**<sup>th</sup> **fret** is the same as the **2**<sup>nd</sup> string **open**. The **2**<sup>nd</sup> **string 5**<sup>th</sup> **fret** is the same as the **1**<sup>st</sup> string **open**.

An electronic chromatic tuner (around \$20) is an accurate way of tuning any stringed instrument. If you have a choice in chromatic tuners, you may want to choose one which uses conduction/vibration to sense the string sound. This type will "clip on" to your ukulele and the vibration will give the tuner its reading—regardless of how much noise there is in the room around you. Without this feature, the tuner will pick up the other ambiant sounds in the room and it may be harder to tune your ukulele.

These two sites have tuning online tuning gizmos for ukuleles: http://www.fleamarketmusic.com http://www.sheep-entertainment.nl/ukulele/index.html

UkuleleTonya.com • rev. April 12, 2015	kuleles
Beginner Lesson • Strun	n patterns
#1 - BASIC STRUM (4/4 TIME) (BALLAD)	D D D D / / / / 1 2 3 4
#2 - COMMON STRUM (BASIC ROCK)	D-U D-U D-U / / / / 1-& 2-& 3-& 4-&
#3 - WALTZ TIME (3/4 TIME)	D D D / / / 1 2 3
<b>#4 - WALTZ VARIATION</b>	D D-U D / / / 1 2-& 3
#5 – MARCH/POLKA (2/4 TIME)	D D / / 1 2
#6 - NASHVILLE	D D-U D-U D-U / / / / 1 2-& 3-& 4-&
#7 - RAGTIME	D D-U D-U D / / / / 1 2-& 3-& 4

Strong accent normally occurs on the first beat. Syncopation happens when the accent is placed on beats that are normally weak.

### **Beginner Lesson • More Strums...**



#### **Ukulele Strum Patterns**

1. All	dov	vnł	beat	s –	Si	ngle	e st	run	n	-	-		-		-		-	-												
1	2		3		4		1		2		3		4		1		2		3		4		1		2		3		4	
D	D		D		D		D		D		D		D		D		D		D		D		D		D		D		D	
2.Dov	2.Downbeats and upbeats – Double strum																													
1 +	-	+	3	+	4	+	1	+	2	+	3	+	4	+	1	+	2	+	3	+	4	+	1	+	2	+	3	+	4	+
DU	D	U	D	U	D	U	D	U	D	U	D	U	D	U	D	U		U	D	U	D	U	D	U	D	U	D	U	D	U
3. One measure downbeats, one measure up and downbeats																														
1	2	Cub	3		4		1	+	2	+	3	4	4	+	1		2		3		4		1	+	2	+	3	+	4	+
D	D		D		D		D	U	D	U	D	U	D	U	D		D		D		D		D	U	D	U	D	U	D	U
4.Spl	4.Split the measure																													
1	2		3	+	4	+	1		2		3	+	4	+	1		2		3	+	4	+	1		2		3	+	4	+
D	D		D	U	D	U	D		D		D	U	D	U	D		D		D	U	D	U	D		D		D	U	D	U
5. Emphasize the 1 downbeat																														
1	2	+	3	+	4	+	1		2	+	3	+	4	+ u	1		2	+	3	+	4	+	1		2	+	3	+	4	+
D	d	u	d	u	d	u	D		d	u	d	u	d	u	D		d	u	d	u	d	u	D		d	u	d	u	d	u
6. En	6. Emphasize the 2 downbeat																													
1 +	+		3	+	4	+	1	+	2		3	+	4	+	1	+	2		3	+	4	+	1	+	2		3	+	4	+
d u	D		d	u	d	u	d	u	D		d	u	d	u	d	u	D		d	u	d	u	d	u	D		d	u	d	u
7. Lat	tin s	tru	m																											
1	2	+		+	4	+	1		2	+		+	4	+	1		2	+		+	4	+	1		2	+		+	4	+
D	D	u		u	d	u	D		D	u		+ u	d	+ u	D		D	u		u	d	u	D		D	u		u	d	u
8. Va	8. Variation on #7 – syncopated strum																													
1	2	+		+	4		1		2	+		+	4		1		2	+		+	4		1		2	+		+	4	
D	D	u		u	d		D		D	u		u	d		D		D	u		u	d		D		D	u		u	d	
9. An	othe	er v	aria	tio	n o	n#	7																							
1 +		+		+	4	+	1	+	2	+		+	4	+	1	+	2	+		+	4	+	1	+	2	+		+	4	+
Du	d	u		u	d	u	D	u	d	u		u	d	u	D	u	d	u		u	d	u	D	u	d	u		u	d	u
10. C	oun	try	stru	m																										
1	2	+	3		4	+	1		2	+	3		4	+	1		2	+	3		4	+	1		2	+	3		4	+
D	D	U	D		D	U	D		D	U	D		D	U	D		D	U	D		D	U	D		D	U	D		D	U
11. O	ffbe	at s	sing	le	stru	m																								
+		+		+		+		+		+		+		+ U		+		+		+		+		+		+		+		+
U		U		U		U		U		U		U		U		U		U		U		U		U		U		U		U
12. O	ffbe	at s	sing	le	stru	m	- va	iria	tior	1																				
1 +		+		+		+	1	+		+		+		+	1	+		+		+		+	1	+		+		+		+
DU		U		U		U	D	U		U		U		U	D	U		U		U		U	D	U		U		U		U
13. B	o Di	idd	lev	stri	ım	- 2	m	easi	ure	s																				
1 <u>3</u> . <u>D</u>		+	3		4				2		3				1			+	3		4				2		3			
D		U	D		D				D		D				D			Ū	D		D				D		D			
14. B	razi	Ilia	n st	rur	n –	2 r	nea	SIIT	es																					
1	2		3	+	••	+		+	•5	+	3		4		1		2		3	+		+		+		+	3		4	
D	D			U		U		U		U	D		D		D		D		D	U		U		U		U	D		D	

Courtesy of Mike DaSilva www.ukemaker.com Ukulele luthier in Berkeley, CA

# **Beginner Lesson • Song** *Clementine (C and G<sup>7</sup>)*

C IN A CAVERN, IN A CANYON, EXCAVATING FOR A MINE, C G7 C DWELT A MINER, FORTY-NINER AND HIS DAUGHTER CLEMEN-TINE.

 Chorus:
 G7

 C
 G7

 OH MY DARLING, OH MY DARLING, CLEMEN-TINE
 C

 C
 G7
 C

 THOU ART LOST AND GONE FOR-EVER, DREADFUL SORRY, CLEMEN-TINE.

kuleles

ર્સ્ટ્રે

aradise

First

Note

0

0t

C G7 LIGHT SHE WAS AND LIKE A FAIRY, AND HER SHOES WERE NUMBER NINE, C G7 C HERRING BOXES WITHOUT TOPSES SANDALS WERE FOR CLEMEN-TINE

Chorus:

CG7DROVE SHEDUCKLINGS TO THE WATER, EVERY MORNING JUST AT NINECG7CG7CCHIT HER FOOT AGAINST A SPLINTER, FELL INTO THE FOAMING BRINE.

### Chorus:

C G7 <u>RUBY LIPS</u> ABOVE THE WATER, BLOWING BUBBLES SOFT AND FINE C G7 C BUT ALAS, I WAS NO SWIMMER, SO I LOST MY CLEMENTINE.

Chorus:

CG7THEN THEMINER, FORTY-NINER, SOON BEGAN TO PEAK AND PINE,<br/>CG7CG7CTHOUGHT HE OUGHTER JOIN HIS DAUGHTER, NOW HE'S WITH HIS CLEMENTINE.

### Chorus:

C G7 <u>IN MY</u> DREAMS, SHE STILL DOTH HAUNT ME, ROBED IN GARMENTS SOAKED IN BRINE C G7 C THOUGH IN LIFE I USED TO HUG HER, NOW SHE'S DEAD, I DRAW THE LINE.

Chorus:

# **Beginner Lesson • Song** *Whole World (C and G<sup>7</sup>)*



C HE'S GOT THE WHOLE WORLD IN HIS HANDS G7 HE'S GOT THE WHOLE WIDE WORLD IN HIS HANDS C HE'S GOT THE WHOLE WORLD IN HIS HANDS G7 C HE'S GOT THE WHOLE WORLD IN HIS HANDS



HE'S GOT THE ITTY BITTY BABIES IN HIS HANDS G7 HE'S GOT ITTY BITTY BABIES IN HIS HANDS C HE'S GOT ITTY BITTY BABIES IN HIS HANDS G7 C HE'S GOT THE WHOLE WORLD IN HIS HANDS

Verse 3: HE'S GOT EVERYBODY HERE IN HIS HANDS

Verse 4: HE'S GOT THE UKULELE PLAYERS IN HIS HANDS

HE'S GOT THE WHOLE WORLD IN HIS HANDS G7 HE'S GOT THE WHOLE WIDE WORLD IN HIS HANDS C HE'S GOT THE WHOLE WORLD IN HIS HANDS G7 HE'S GOT THE WHOLE WORLD IN HIS HANDS

## Beginner Lesson • Song Doggie in the Window (F and C<sup>7</sup>)



#### **CHORUS:**

F - C7 HOW **MUCH** IS THAT DOG-GIE IN THE **WIN**-DOW? F THE ONE WITH THE WAG-GLELY **TA-A**-A-ALE C7 HOW MUCH IS THAT DOG-GIE IN THE **WIN**-DOW? F

C7 I MUST TAKE A TRIP TO CALI-**FORN-IA** F AND LEAVE MY POOR SWEET-HEART A-**LONE** C7 IF SHE HAS A DOG, SHE WON'T BE **LONE**-SOME F AND THE DOG-GIE WILL HAVE A GOOD **HOME** 

### CHORUS

C7 I READ IN THE PA-PERS THERE ARE **ROB**-BERS F WITH FLASH-LIGHTS THAT SHINE IN THE **DARK** C7 MY LOVE NEED A DOG-GIE TO PRO-**TECT** HER F AND SCARE THEM A-WAY WITH ONE **BARK** 

### CHORUS

C7 I DON'T WANT A BUN-NY OR A **KIT-TY** F I DON'T WANT A PAR-ROT THAT **TALKS** C7 I DON'T WANT A BOWL OF LITTLE **FISH-ES** F YOU CANT TAKE A GOLD-FISH FOR **WALKS** 

CHORUS

courtesy of Joyce Flaugher ww.AlohaYall.net kulele teacher/performer

# **Beginner Lesson • Song Down in the Valley (C and G<sup>7</sup>)**



C G7 DOWN IN THE VALLEY, VALLEY SO LOW HANG YOUR HEAD OVER, HEAR THE WIND BLOW G7 HEAR THE WIND BLOW DEAR, HEAR THE WIND BLOW C LATE IN THE EVENING, HEAR THE WIND BLOW

C G7 IF YOU DON'T LOVE ME, LOVE WHOM YOU PLEASE C PUT YOUR ARMS ROUND ME, GIVE MY HEART EASE G7 GIVE MY HEART EASE, LOVE, GIVE MY HEART EASE C PUT YOUR ARMS ROUND ME, GIVE MY HEART EASE

C G7 ROSES LOVE SUNSHINE, VIOLETS LOVE DEW C ANGELS IN HEAVEN KNOW I LOVE YOU G7 KNOW I LOVE YOU DEAR, KNOW I LOVE YOU C ANGELS IN HEAVEN KNOW I LOVE YOU




# Beginner Lesson • Song THIS LAND (C, F, C<sup>7</sup> AND G<sup>7</sup> )



#### CHORUS—

C F C THIS LAND IS YOUR LAND, THIS LAND IS MY LAND G7 C C7 FROM CALIFORNIA TO THE NEW YORK ISLAND, F C FROM THE REDWOOD FOREST TO THE GULF STREAM WATER, G7 C THIS LAND WAS MADE FOR YOU AND ME




C F C AS I WENT WALKING, THAT RIBBON OF HIGHWAY G7 C C7 I SAW ABOVE ME THAT ENDLESS SKYWAY F C I SAW BELOW ME THAT GOLDEN VALLEY G7 C THIS LAND WAS MADE FOR YOU AND ME

#### **REPEAT CHORUS**

C F C I ROAMED AND RAMBLED, MY FOOTSTEPS LEAD ME G7 C C7 OVER THE SPARKLING SANDS OF HER DIAMOND DESERTS F C AND ALL AROUND ME, A VOICE WAS CALLING G7 C THIS LAND WAS MADE FOR YOU AND ME

#### **REPEAT CHORUS**

# Beginner Lesson • Song Swing Low, Sweet Chariot (C, F, C<sup>7</sup> AND G<sup>7</sup>)



CHORUSFCG7CFCG7SWING LOW, SWEET CHARIOT, COMIN' FOR TO CARRY ME HOMECC7CC7CG7SWING LOW, SWEET CHARIOT, COMIN' FOR TO CARRY ME HOME

CFCI LOOKED OVER JORDAN AND WHAT DID I SEE,<br/>G7COMIN' FOR TO CARRY ME HOME?<br/>CCC7FCA BAND OF ANGELS, COMIN' AFTER ME<br/>G7G7CCOMIN' FOR TO CARRY ME HOME.

CHORUS

CFCIF YOU GET THERE, BEFORE I DO,<br/>G7G7COMIN' FOR TO CARRY ME HOMECCC7FCC7FTELL ALL MY FRIENDS I'LL BE THERE, TOO<br/>G7CCOMIN' FOR TO CARRY ME HOME.

CHORUS

UkuleleTonya.com • rev. April 12, 2015

### Beginner Lesson • Song It's a Small World (C, F, C<sup>7</sup> AND G<sup>7</sup>)

C G7 IT'S A WORLD OF LAUGHTER, A WORLD OF TEARS

IT'S A WORLD OF HOPES AND A **WORLD** OF FEARS

C7 F THERE'S SO MUCH THAT WE SHARE, THAT IT'S TIME WE'RE AWARE

\* kuleles

01

સ્ટ્રે

Taradise

G7 C G7 IT'S A SMALL WORLD AFTER ALL.

CHORUS CG7CC IT'S A SMALL WORLD AFTER ALL, IT'S A SMALL WORLD AFTER ALL,

C7 F G7 C IT'S A SMALL WORLD AFTER ALL, IT'S A SMALL, SMALL WORLD.

C G7 THERE IS JUST ONE MOON AND ONE GOLDEN SUN

AND A SMILE MEANS FRIENDSHIP TO **EV**ERYONE

C7 F THOUGH THE MOUNTAINS DIVIDE AND THE OCEANS ARE WIDE

G7 C G7 IT'S A SMALL WORLD AFTER ALL.

CHORUS

UkuleleTonya.com • rev. April 12, 2015 \* kuleles **Beginner Lesson • Song** of ર્સ્ટુર PEARLY SHELLS **T**aradise (C, F, C<sup>7</sup> AND  $G^7$  —with a D<sup>7</sup> in vamp) VAMP: D7 x2 G7 x2 C x4 D7 x2 G7 x2 C x4 С F С PEARLY SHELLS, FROM THE OCEAN **G7** F SHINING IN THE SUN, COVERING THE SHORE F С **C7** WHEN I SEE THEM, A MY HEART TELLS ME THAT I LOVE YOU **G7** С С MORE THAN **ALL** THOSE **LITTLE** PEARLY **SHELLS G7** FOR EVERY GRAIN OF SAND UPON THE BEACH С **G7** I'VE GOT A KISS FOR YOU, AND I'VE GOT MORE **D7** G7 x2 LEFT OVER FOR EACH STAR THAT **TWINKLES** IN THE **BLUE** С F С PEARLY SHELLS, FROM THE OCEAN F **G7** SHINING IN THE SUN, COVERING THE SHORE С **C7** WHEN I **SEE** THEM, Λ F MY HEART **TELLS** ME THAT I LOVE YOU С **G7** C x5p MORE THAN **ALL** THOSE **LITTLE** PEARLY **SHELLS** Ending: Slowly ..... F **G7 C x8** MORE THAN ALL THOSE LITTLE PEARLY SHELLS VAMP: D7 x2 G7 x2 C x4

### I'll Fly Away Chords: C F G



[C]Some glad morning when this life is o'er,[F]I'll fly a[C]way.To a home on God's celestial shore,[G]I'll fly a[C]way.

I'll fly away, O Glory, [F]I'll fly a[C]way. When I die, Hallelujah, bye and bye, [G]I'll fly a[C]way.

[C]When the shadows of this life have flown, [F]I'll fly a[C]way. Like a bird thrown, driven by the storm, [G]I'll fly a[C]way.

I'll fly away, O Glory, [F]I'll fly a[C]way. When I die, Hallelujah, bye and bye, [G]I'll fly a[C]way.

[C]Just a few more weary days and then,[F]I'll fly a[C]way.To a land where joy shall never end,[G]I'll fly a[C]way.

I'll fly away, O Glory, [F]I'll fly a[C]way. When I die, Hallelujah, bye and bye, [G]I'll fly a[C]way.

#### of aradise Aloha Oe Intro: D7// G7// C//// D7// G7// C/// С F С <sup>1)</sup> A- Io- ha oe, fare- well to thee. <sup>2)</sup> A- Io- ha oe, a- Io- ha oe. <sup>3)</sup> A- Io- ha oe, fare- well to thee. C (C7) **G7** <sup>1)</sup> Thou charming one who dwells amongst the bowers. ka li-po. <sup>2)</sup> E-ke o-na ho inoo-na <sup>3)</sup> Thou charming one who dwells amongst the bowers. С F <sup>1)</sup> One fond embrace, before I now depart, <sup>2)</sup> One fond embrace, a ho- 'i a- 'e au, <sup>3)</sup> One fond embrace, before I now depart, **G7** С 1) Un- til we meet again again <sup>2)</sup> Un- til we meet 3) Un- til we meet again

\* kuleles

Play all three verses (**1 2 3**), finishing after the third verse by repeating the last line with variation below (funny chord shape is optional!):

G7//// //// C// // C/ <sup>3)</sup> Until we meet again...